

Table of Contents

EXTERIOR OPTIONS

Exteriors	.3
Dormers	
Exterior Doors	.6
Patio Doors	.7
Windows	.8-9

INTERIOR OPTIONS

Cabinets	10
Kitchens	11-13
Kitchen Sinks	14
Bathrooms	15-17
Faucets	18-19
Lighting	20
Electrical	21
Solar	22
Fireplaces	23
Interior Doors & Stairs	24
Ceilings	25
Utility Room	26
Extras	27

Wilsonart Home Great Looks, Easy Living.



ΜΟΕΝ[°]















Le Fantastique Cypress Siding • Vertical Siding in Clay Shake Siding Accent on Dormer Bump-out (Clay) • White Lineals on Windows Recessed Entry • Architechtural Shingles



Ultra 6

Market Square Carbon Siding • White Shake Siding Accents • 3/4 Lite Front Door Prairie Grid Windows • 10' Small Panelized Door w/ Dutch Eaves • White Lineals 6' Cape Dormer • Set Back Twin Peak Dormer • Architechtural Shingles



Optional Foyer Pod Addition



Optional Recessed Entry (shown with 22' Twin Peak Dormer)





Flush Dormer (Available in 10', 12', 18'-8" & 22')



Flush Dormer with Dutch Eaves (Available in 10', 12', 18'-8" & 22')



27'-4" Twin Peak with 13'-8" Bump-Out





Cape Dormer Available in 4', 6' (shown left & right) & 8' (shown middle)





Twin Peak Dormer with Dutch Eaves (Available in 22' and 27'-4")



Flush Dormer with optional bump out



Shed Roof Dormer for 12/12 Roofs Only - Shown with Optional Windows

6' Shed Roof Cape Dormer - 2 Shown



Curbside with Bump-Out (flush dormer with dutch eaves and twin peak with bump-out with dutch eaves)



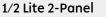


Entry Enhancement Package for Front Door

Includes: Kick Plate • Door Chime Thumb Latch Handle • Ashfield Lock Set w/ Dead Bolt







Full Veiw



9-Light





1/4 Lite Vintage Craftsman



4-Light & 3-Lite Side Lite




1/4 Crosslines



1/2 Lite Vintage

Craftsman



3/4 Lite Vintage Craftsman








Kwikset Exterior Lock Sets w/ Smart Key

DOOR PAINT COLORS Standard Doors Come Painted White or Can Be Upgraded to a Painted door







Swing Patio Doors - Grids Optional



Vinyl Glass Sliding Door (grids available)

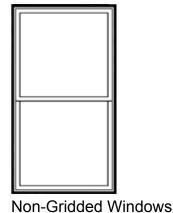


*All Pennwest series doors are Standard White.

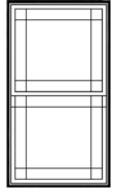




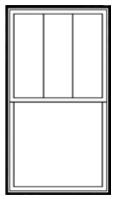




6 over 6 Window Grids



Prairie Window Grids - Optional



3 Over 1 window Grids - Optional

- Grids Optional

Fireplace Windows

with Quarter Round



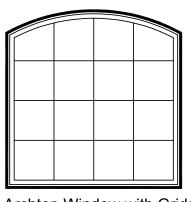
- Standard

Transom Window - Where available Shown here with Optional Grids Many Sizes Available

- Optional

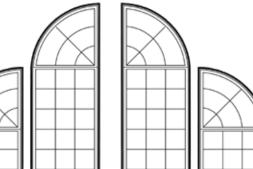


Picture Window - Grids Optional 7/7 x 4/6 & 7/7 x 5/2 Available

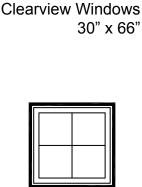


Archtop Window with Grids - Grids Optional



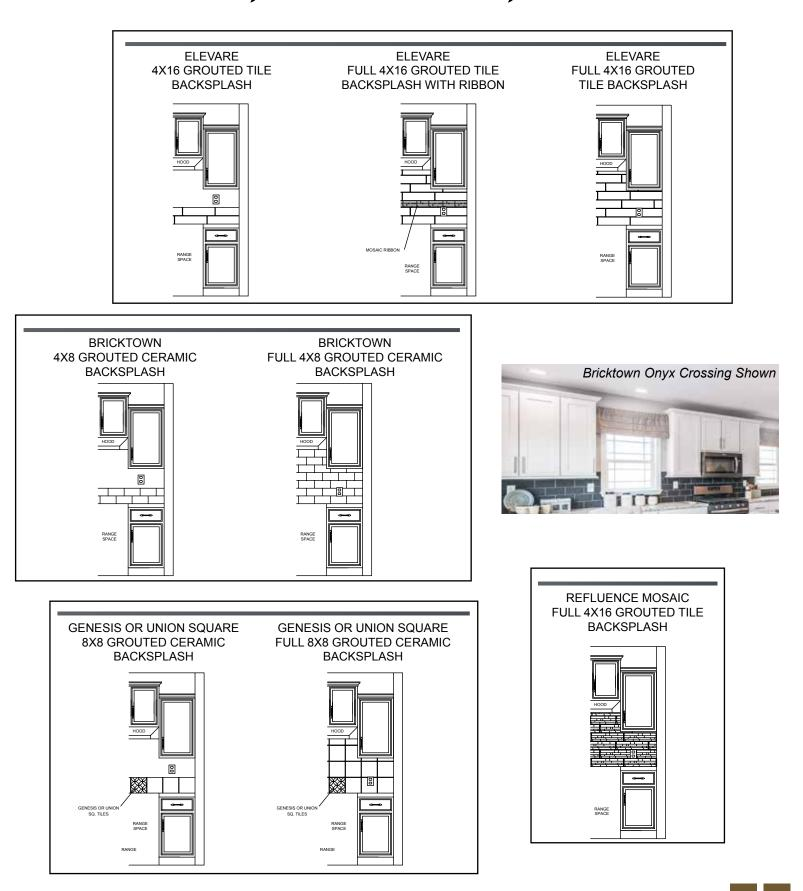


Chalet Windows - Grids Optional



2/0 2/0 Fixed Window - Grids Optional

Countertops & Backsplashes







Precision Cut and Dadoed Construction Fastened and Hot Glued - Ensures a Long Lasting and Square Cabinet Box

3/4 Overlayed Cabinet Doors & Drawer - Limited Exposure of Cabinet Stiles

3/4" Thick Shelving with Finished Edges - Prevents Warping of Shelves

Base and Wall Cabinet Adjustable Shelving - Fit Your Lifestyle

3/4" Face Frames - Durable and Securely Holds Fastners for Long Lasting Use

Pocket Screws - Ensure a Strong and Square Frame

Dove-Tail Constructed Drawers - Superior Drawer Strength

Undermount Soft Close Drawer Guides

Concealed and Recessed Hinges - Superior Door Strength

Recessed Toe Kick - Work at Counters with Ease

No Exposed Hanging Cleats- More Storage and Cleaner Look

KCMA Testing

Overhead Cabinets Rated to 500 pound Capacity
Drawers Opened 28,000 Times with Weight
Cabinet Doors Opened 25,000 Times
Extreme Testing of Cabinet Finish
Evermore Custom Cabinets endure a series of
rigorous tests, measuring structural integrity.
Cabinet doors, drawers and even the finish are tested before earning the KCMA Cabinet Certification.

Visit www.KCMA.org for more information



French Country Oak Mission Flat Panel



Warm Sienna Mission Flat Panel

Shadow Grey Mission Flat Panel



Barnwood Oak Mission Flat Panel



Hickory Raised Panel



White Mission Flat Panel



Crouse Crown with No Soffit



City Scape Staggered

0

PENNWEST

Μ

E S



Crouse Crown with Soffit

CABINET PROFILES







Standard Cabinet Handles





Soft-Close Hinges Pull-out Trash Cans



Operable Kitchen Side Base & Overhead Cabinet



Decorative End Panels



MF-442 Pantry Closet w/ Pull-out Shelves



Double Pantry w/ Pullout Shelves



Can Pantry/Broom Storage (Removable adjustable shelves)



Beverage Center w/ Wine Rack







Under-mounted Cabinet Moulding



30"Glass Range Hood

Kitchen Sink Bump-out



Appliance Garage



Wine Rack at End of Island



Corner Lazy Susan



Spice Rack (on Side of Cabinet Door)



Laminate Backsplash



Std. Self Edge Countertops & Crescent Edge Countertops Full Backsplash Optional









Standard Stainless Steel Kitchen Sink



Undermount Kitchen Sink for Laminate Countertops



Vegetable Sink



Black Franke Sink



Single Bowl Kitchen Sink



Black Stainless Steel Farmer's Sink Also Available in Stainless Steel and Composiite Black single Bowl ONly and N/A with Quartz



Galley Sink with Chef's Spring Faucet Includes: Cutting Board, Sink Covers, Drying Rack, Straining Rack, and Removable Second Sink Bowl





4x6 Walk-In Tile Showers showing tile options and layouts



48" Ceramic Tile Shower

- Available with ceramic 2 walls.
- Available with ceramic 3 walls. (see tile layouts above)



48" Ceramic Tile Shower with Seat



Seat for 4'x6' Walk-In Tile Shower





Plank Wall



Garden Tub/Shower



LED Mirror



Adjustable Hand Held Shower Head



66" Freestanding Tub



Recessed Medicine Cabinet

Bathroom





Pedestal Sink



Cabinet Over Toilet



Square Lav w/ Single Stem Faucet



Cultured Marble Vanity Top



Framed Mirror in Master Bathroom (available only with trim shown)



72" Double Lav w/ Center Drawer Bank, Linen, & Appliance Garage



Undermount Vanity Sink



Vessel Sink



Available in Brushed Nickel and Black





Coil Spring Kitchen Faucet



Kitchen Faucet with Sprayer

High Rise Vessel Sink Faucet



Wall Hand-Held Shower Head



Wall Mount Rainfall Shower Head



Pull-Down Kitchen Faucet



Roman Tub Faucet



Utility Sink Faucet





Shower Head and Diverter

Pot Filler Faucet



2-Handle Bath Lavatory Faucet



Water Fall Bath Lavatory Faucet



Wet Bar or Salad Sink Faucet



Tub/Shower Spout







Lavatory Faucet



Utility Sink Faucet



Soaker Faucet





Shower Faucet



Kitchen Faucet





Shower & Tub Faucet







Lavatory Faucet



Shower Faucet



Kitchen Faucet



Tub Faucet



Soaker Tub Faucet



Utility SinkFaucet





Craftsman Style Exterior Black Only



Sphere Pendant Available in Brushed Nickel and Black

Seeded Glass Pendant Brushed Nickel Only



Ceiling Available in Brushed Nickel Only Optional Bedroom Light



Hanging Foyer for 2-Stories Available in Brushed Nickel Only



5-Arm Chandelier Available in Brushed Nickel and Black



2-Light Bath Vanity Fixture Available in Brushed Nickel and Black



4-Light Open Cage Fixture Available in Black





Computer, Phone, & TV Jack with Recept ((1) Cat 5 Jack & (2) Phone Jacks) not available on 2nd floor of Two-Stories or above fireplace.



Recessed LED Light





48" Flourescent Cloud Light



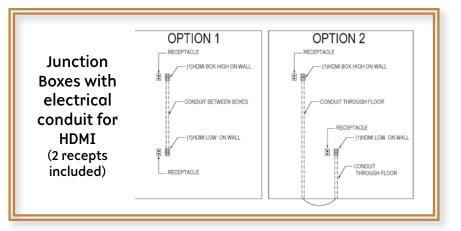
RCA Jacks (2) (includes TV jack/ electric recept combo - seen below)



Pop-up USB Receptacle (in kitchen)



200 amp Electric Service on Main Floor (standard dropped to basement)







<u>SOLAR</u>

*Only Available at Participating Builders

22



Fireplaces

Other Great Fireplace Options Not Pictured:

Hickory Fireplace - Warm Sienna Fireplace Drywall Fairplace



Carnoustie Half Stack with Raised Hearth *Also Available in Full Stack



Carnoustie Half Stack



Castle Rock Half Stack *Also Available in Full Stack and with Raised Hearth



Pennsylvania Full Stack



Pennsylvania Half Stack



Pennsylvania Half Stack with Raised Hearth



LED Fireplace (shown with Shiplap and Bricktown Ceramic Tile



Small Fireplace Bump-Out (Shown with gas fireplace & optional Quarter Round windows)

*Fireplaces are for aesthetic purposes and should not be used as a supplemental heat source.





Pull Down Steps for Attic Storage



Attic Stairwell *note: stairs may be OSB tread & risers



Stairwell with Light & Insulated Interior Door w/ Sweep



Shaw Floorte Stair Treadz to Match LVP Flooring

Scroll Optional



Interior Sliding Barn Doors Shown in Rustic Pine (also available in White & Knotty Pine)



6-Panel White Interior Door

24



6-Panel French Country Oak Interior Door







Inset Tray Ceiling



Coffered Ceiling



Drywall Cross Tray Ceiling



Tray Ceiling (shown in Optional Cove Moulding & LED Lights)



Recessed Ceiling with Dropped Beams and ceiling fan Restrictions Apply - See Sales Representative for Details



Feature Ceiling includes cove moulding (painted on-site by others)







Cabinets over Washer and Dryer (shown in Oak Mission Flat Panel Cabinets - Standard)



36" Raised Pet Shower



Bench and Organizer (available in 36" or 42" - dependant upon floor plan)



Utility Room Laundry Table (raised panel no longer available)

Laundry Centers







Center B



*Note drywall soffit above has been added



Craftsman Panel Wainscot in Dining Room





Clearview Entertainment Wall



Solid Shelving with Slide Rod (Optional per closet)



Closet Shelving with Slide Rod Optional



Built-Ins (where available) (see your sales representative for more information on the modules available)



Shiplap Accent Wall



Hot Water Baseboard Register





Your Independent Retailer is:

Pennwest Homes 4 Pennwest Way Route 38 Emlenton, PA 16373 www.pennwesthomes.com

f p is You Tube

All descriptive representations of the products on this brochure are believed to be correct at the time of publication. However, due to continued product improvement and changes in suppliers design and production, accuracy cannot be guaranteed. Therefore, equipment colors, material specifications, prices and model availability are subject to change without notice. All information and images contained in this brochure are property of The Commodore Corporation and for the use by active dealers of the company only. © TCC 9/19